# Gaining Insights with Power BI

Daniel Glenn
InfoWorks,
Inc.

Agenda

- Introduction to Power BI
- What are Dashboards & Reports?
- Administration
- Viewing & Sharing
- Working With Your Data
- -DAX



## Daniel Glenn

Working @ InfoWorksTN.com

Co-host @ MessageCenter.Show



@DanielGlenn



DanielGlenn.com



/regarding365



/regarding365





Live Show every Monday!

Recordings and get updates: https://MessageCenter.Show

## Who is InfoWorks?



### Who is InfoWorks?

- Agile solution provider in the Mid-South region
- Focused on helping our client partners achieve great things

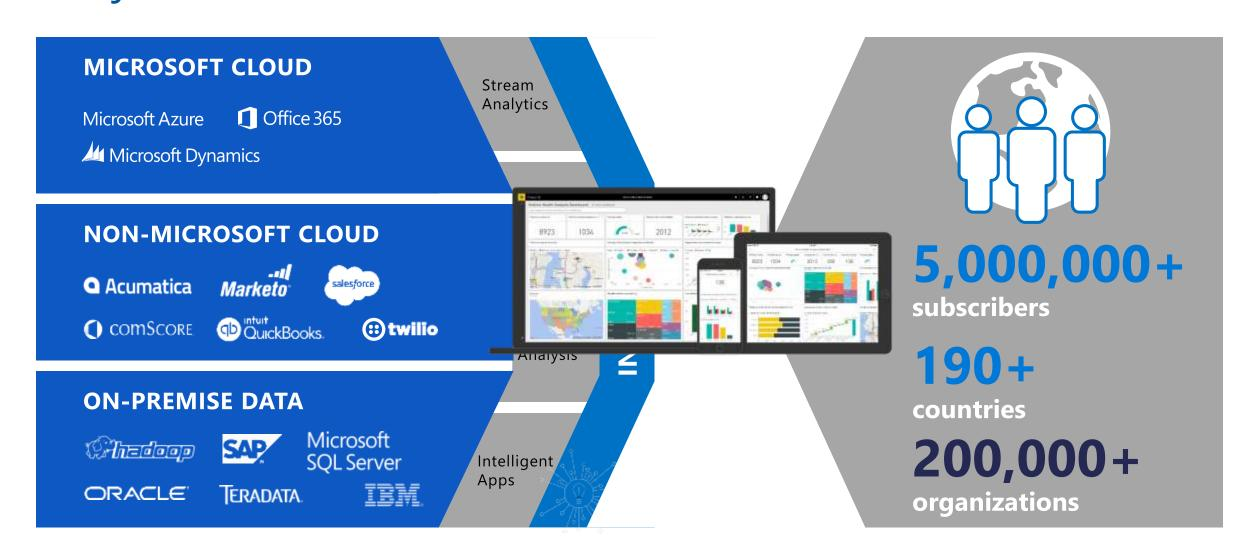
Who we are

- ♦ 100% Employee Owned
- Diverse expertise to deliver sustainable solutions
- ♦ Voted a Best Place to Work nine times

略

## What is Power BI?

# Experience Your Insight – any data, any way, anywhere



Datasets Visualizations Reports Dashboards Tiles

Power BI building blocks

Datasets Visualizations Reports Dashboards Tiles

Power BI building blocks

Power BI Service

#### Power BI Service

Power BI Desktop

Power BI APPS

Power BI building blocks



## Why use a dashboard?

Transform business data into insights

Keep the organization focused

Tell your data story and be an influence


- Business-driven & updated often
- Use Key Performance Indicators
- Actionable



- Business-driven & updated often
- Use Key Performance Indicators
- Actionable



- Tell and show with labels, descriptions
- No thinking required for quick analysis
- Less is more
- Minimize distractions
  - Continuity
  - Symmetry
  - Proximity
  - Similarity



- Tell and show with labels, descriptions
- No thinking required for quick analysis
- Less is more
- Minimize distractions
  - Continuity
  - Symmetry
  - Proximity
  - Similarity



## Dashboards - Main Takeaways

#### Tell a story

- Limit the number of points you are trying to make
- 3-5 charts on a page
- Present with text (connect points with commentary)
- Where should I start looking, what's next, where to end

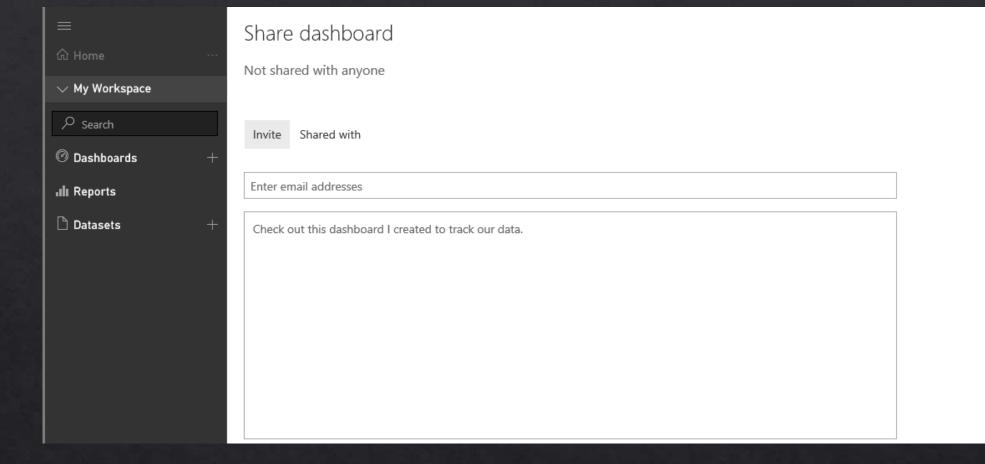
Call to action

Make it clear what decision should be made

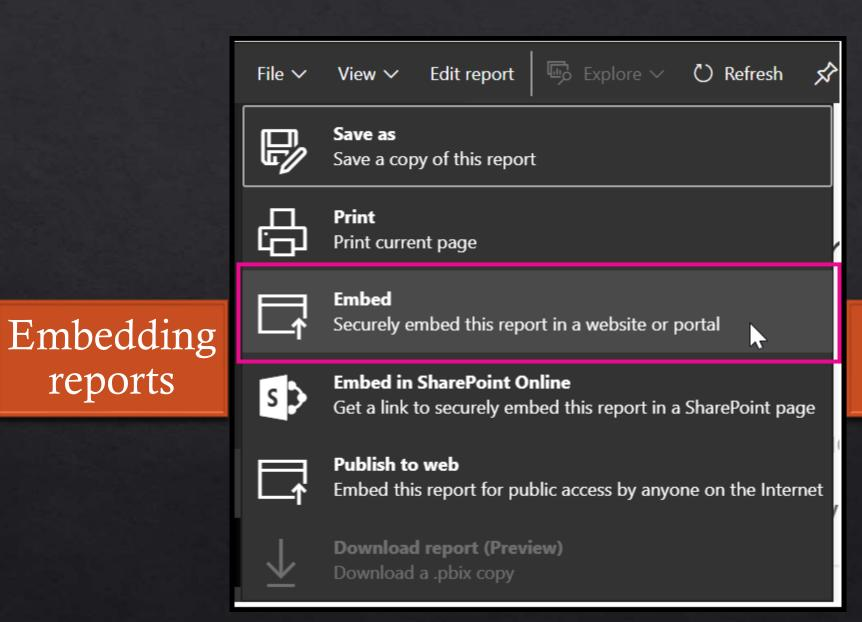


## Administration

Power BI Admin Portal Desktop rollout and updates



# Viewing and Sharing



reports

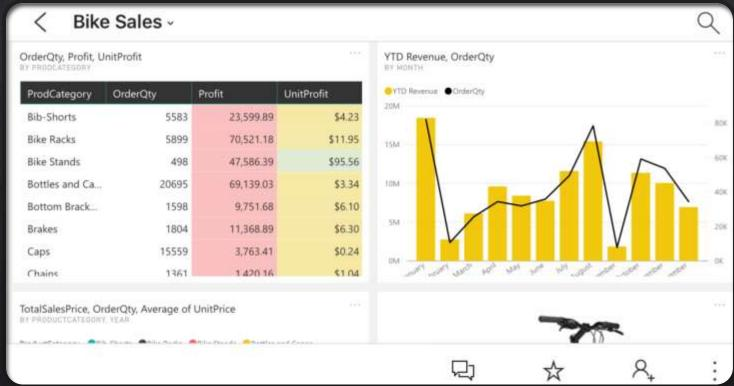
Private embedding


## Mobile viewing

♦ Power BI mobile apps

♦ iOS

♦ Android





Working with Data

### Your Data

- Study and know your data
- Data sources galore

\*If using on-premises data, a data gateway is needed to be installed on your network before you can share your reports, etc.

## Exploring data import options

- Many options for getting data
  - ♦ Excel
  - ♦ SQL Server
  - ♦ Text
  - ♦ Web
  - ♦ Odata feeds
  - ♦ and more!

#### On-premises data gateway

One gateway for multiple cloud services and experiences

#### Cloud services

Azure Analysis Services

**Azure Logic Apps** 

Power BI

**PowerApps** 

Microsoft Flow



#### **Gateway Cloud Service**

- Encrypts and stores data source credentials and on-premises data gateway details
- Routes queries and results between cloud services, on-premises data gateway, and data source



#### **Azure Service Bus**



#### On-premises data gateway

- Decrypts data source credentials and connects to data source
- Sends queries to data source and returns the results to gateway cloud service

#### On-premises data sources










Identify Identify gateway server

Install Install data gateway

Connect Connect with Azure

# Gateway Configuration Steps



# Intro to DAX

### INTRO TO DAX

- ♦ DAX stands for Data Analysis Expressions
- ♦ It is a functional language
- ♦ Two primary data types: Numeric and 'Other'
  - ♦ Numeric: integers, decimals, currency
  - ♦ Other: strings and binary objects

- Uses operator overloading
  - Mix data types in your calculations
  - Results will change based on the input data type
  - Happens automatically could have negative consequences (KNOW YOUR DATA)

### DAX Resources

- DAX Basics:DanielGlenn.com/DAXBasics
- Video Course:
  DanielGlenn.com/DAX
  videos

Questions?

## Resources

- Guy in a Cube GuyInACube.com
- Podcasts: BiFocal Show
- InfoWorks, Inc. contact me!
- Help in the app
- Docs on Microsoft.com



## Daniel Glenn

Working @ InfoWorksTN.com

Co-host @ MessageCenter.Show





@DanielGlenn



DanielGlenn.com



/regarding365



/regarding365